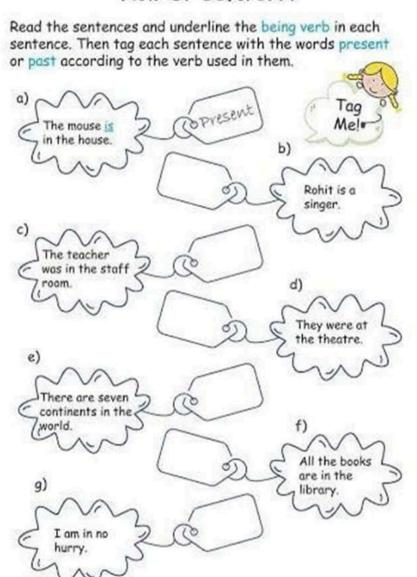




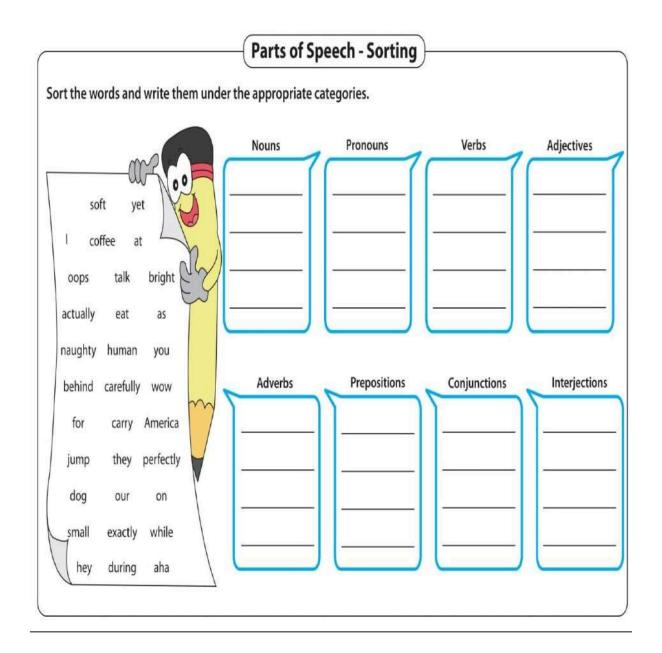
ENGLISH

Worksheet -1

Now Or Before???



Worksheet -2



Worksheet -3

Look at the picture and write a paragraph using the words given in the box.



bright sunny day pretty flowers green trees swings benches children playing people slides

 ***************************************	***************************************	

Worksheet -4





Last Saturday afternoon, Fred's mother decided to go shopping. She asked Fred's help. So they caught a bus to town.

The bus stopped near a big supermarket and they went inside carrying a bag. Fred wasn't very happy because he hates shopping! He thinks is boring!

型 型 型

Inside the shop, Fred's mother picked some goods that they needed – fruit, bread, some vegetablesbut she couldn't find any rice. Fred, finally found it near the cereals. His mother was pleased.

Then Fred's mother asked him to bring a bottle of coke. Fred went look for it, but the bottles were in a difficult place so he had to climb on a box to reach for it. When he jumped down, he fell and hurt his leg.

To compensate him for his effort, Fred's mother bought him an ice-cream. His leg was hurting a lot so his mother phoned Fred's father that came to drive them home.

When they got back, Fred went to bed to rest his leg!

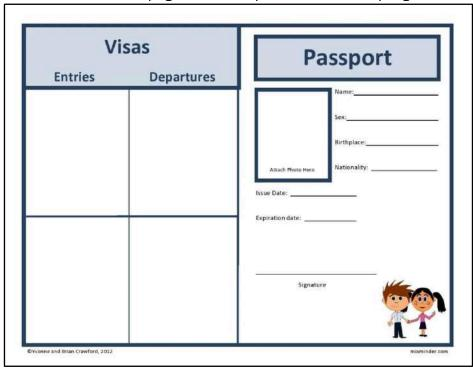
A) Say if the statements are True or False.	Correct the False ones.
1. Fred and his mother went to the cinema.	4. The rice was near the cereals.
2. They went to town by train.	5. They also bought a bottle of wine.
Fred enjoys shopping.	6. Fred's father drove them home.

B) A	nswer the questions.	
1.	When did Fred and his mother go shopping?	
2	Does Fred like shopping? Why?	
3.	. Why did Fred climb on a box?	
4.	. What happened when he jumped down?	
5.	What did his mother buy him?	
6.	Why did Fred's mother phone his father?	
7	What did Fred do when they got back home?	

Title of the Book- Around The World In 80 Days **Author-** Jules Verne **Activity Type-** Scrap Book Activity **Activity Name-** Passport To Adventure

What students have to do in this activity?

1. Make the first page of the scrap-book as the sample given below:

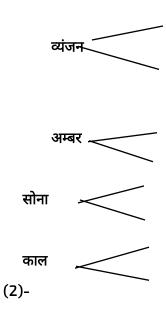


- 2. In the entries section mention all the countries the main character of the book has paid visit to.
- 3. From the next page onwards, start with the first country and continue in the same manner for every country you have mentioned in the entries section.
- 4. For every country write on a new page.
- 5. For every country, you have to draw the country's flag and write the country's name. This will be the stamp for each country.
- 6. You have to mention the following details under each country name:
 - Capital of the Country
 - Cities visited
 - Historical monuments of the country
 - Traditional dress
 - Local food
 - Currency

- Folk dance
- Greetings in local language
- Languages spoken in the country
- 7. You can either draw or paste pictures for the above mentioned details.

हिन्दी कार्य-पत्रिका-1

(1) दिए गए शब्दों के दो अलग-अलग अर्थ स्पष्ट करने वाले वाक्य बनाओ –



किस राज्य में कौन-सी भाषा बोली जाती है? सही मिलान कीजिए-

भाषा	राज्य	
पंजाबी	केरल	
वाँगला	महाराष्ट्र	
मलयालम	पंजाव	
तेलुगु	कर्नाटक	
मराठी	पश्चिमी बंग	
कन्नड्	आंध्रप्रदेश	

(3)- नीचे दी गयी पहेली छः भावात्मक संज्ञा ढूंढ़कर लिखिए |

<mark>मा</mark>	ब	अ	क	घ

<mark>न</mark>	च	हं	ठो	ब
<mark>व</mark>	Ч	का	र	रा
<mark>ਗ</mark>	न	र	ता	ह
च	तु	रा	ई	Ζ

मानवता	

(4)- बिन्दुओ को मिलाते हुए चित्र पूरा करिए और रंग भरिए-



<u>Sanskrit</u>

(संस्कृत कार्य पत्रिका-1)

1. चित्र देखकर उनके नाम संस्कृत में लिखिये --

4	



 	 	•



कार्य पत्रिका-2

1. फलों के नाम संस्कृत में लिखो –















कार्य पत्रिका-3

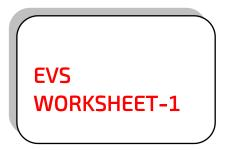
_		•)	$-\infty$
1.	वण	सयाजन	ा कीजिये
		\	1 1411 - 1 1

म्+अ+य+ऊ+र्+अः -----

क्+अ+प्+ओ+त्+अः ------

क्+आ+क्+अ: ------

क्+ओ+क्+	-इ+ल्+अ:	
		कार्य पत्रिका-4
1. धातु	के उचित रूप	। का प्रयोग करके वाक्य पूरे कीजिए
—.	ভাসা	। (ਧਠ)
Ξ.	बालिका	। (पत्)
三.	भक्तः	। (नम्)
四.	प्रहासक: _	। (हस्)
五.	धावक:	। (धाव्)
<u>``</u> .	बालकः	। (खाद्)



ENERGY AUDIT



Conduct an energy audit at home .List all the electrical appliances and devices ,note how often they are used and suggest ways to reduce energy consumption.

"Research is creating new knowledge"



a.	What is g	loba	lwarming?
----	-----------	------	-----------

b. What is the cause of Global Warming?

c. As responsible citizens what steps you will take to reduce it?



"ANIMALS ARE THE CUSTDIANS OF THE PLANET EARTH. TAKE CARE OF THEM"

- I. Make discussion cards on Adaptations seen in animals
- a. Make cards of 15 cm by 15cm
- b. Paste pictures of the given animals
- c. Write their habitat and two adaptations seen in them

Name of the Animals :-

- i. An aquatic animal
- ii. A scavenger
- iii. A reptile
- iv. A desert animal.

WORKSHEET -3

WILD LIFE RESEARCH



Choose a wild life species.

Create a report about the species habitat, diet

behavior and conservation status paste pictures, related to the report.

2. MY GARDEN DIARY




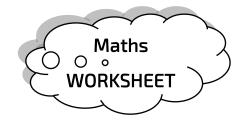
Plant a seedling and take care of it. Note down the development of the germination process. Collect data for two weeks.

WORKSHEET-4

- Learn the Question and answers of chapter:-1,2,17
- Complete all the work done in the class.









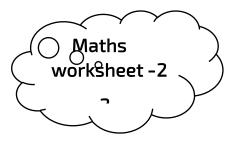
1. Find the missing number



2. SPORTS LOG BOOK

Make a log book and note down the runs made by any five cricket players in IPL cricket 2025. Write the runs made in Roman numeral system.

Write the maximum runs made by Sachin Tendulkar and Kapil Dev in Roman numeral system.



Research time



1. Know your numbers

Write three important points about number

- 2. The product on numbers is 10,800 .lf one number is 120, find the other number.
- 3. Find out the population of India and write the number in Indian and International system both in words and numbers

WORKSHEET-3

 Paste picture of any 5 mountains in scrap book and also write their height and arrange them in ascending and descending order.



- 2. Write the name of the five oceans in words (number name) in both the number systems. (Indian and International number system)
- 3. Make a model of any Dam/Wind mill using different geometrical shapes.






- ➤ Practice all the exercises done in the class in your practice copy
- ➤ Learn the tables from 2 to 20



COMPUTER


Worksheet 1

Name the Device / Machine and who invented it :-



Device Name _____

Invented by



Device Name ______
Invented by _____

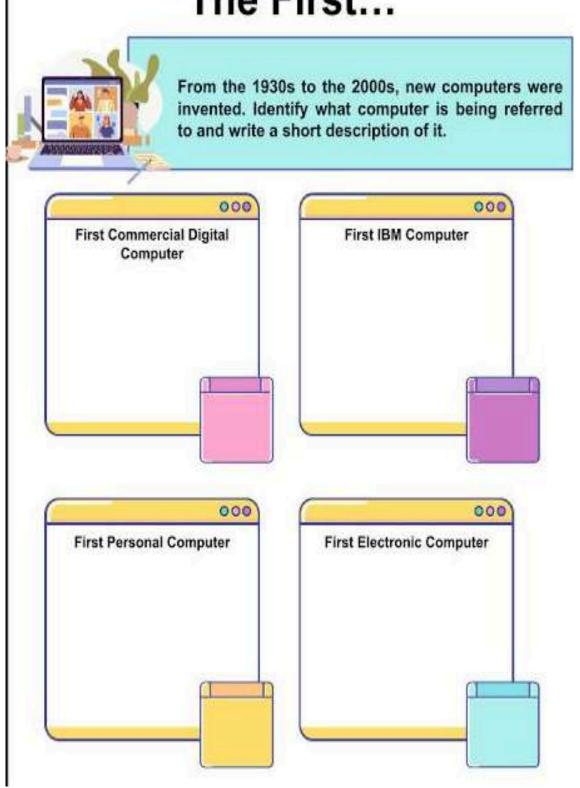


5)

Device Name _____

Invented by _____

The First...



Write	two	exami	oles	of	each:-
VVIICC	CVVO	CAUITI		O I	Caci.

1.	First generation of computers
2.	
3.	Third generation of computers
4.	

Match the following.

S. N	Column 1	Column 2
1	Integrated Circuit	Second Generation Computer
2	Vacuum Tubes	Father of Computer Science
3	Transistors	Third Generation Computer
4	Charles Babbage	First calculating device
5	Artificial Intelligence	First Generation Computer
6	Microprocessor	Sir John Napier
7	Abacus name and a second	First mechanical calculator
8	Pascaline	First computer programmer
9	Napier's Bone	Fifth Generation Computer
10	Lady Augusta Ada	Fourth Generation Computer

1. Save 2. Undo 3. Repeat Garamond 4. Paste 5. Copy 6. Cut 7. Bold 8. Italic 9. Underline 10.Font

11.Size

12 -

ENGLISH

- ➤ Learn question answers, new words, word meaning of chapter 1 and 2.
- ➤ Learn the poem and question answers of 'God Save the Beetle'.
- ➤ Write a paragraph in 80 100 words describing what you want to be when you grow up.
- ➤ Create a comic strip about the story of Birbal's Khichdi.